

### ORIGINAL LAMINATE COLLECTION 2023-2024



# FLOORS FOR REAL LIFE

At Pergo we build strikingly beautiful, extremely hard-wearing floors. No shortcuts, no compromises, just the best in Scandinavian function, design and engineering. We invented laminate flooring and in fact, we've been innovating floors that have gone from strenght to strength from the 1970's. Floors that are easy to install and maintain. And with one of the widest ranges around in wood, vinyl and laminate, you're sure to find the perfect one for you.

Come in and look around.

Cover: TRONDHEIM L0361-06402 BROWNED OAK LILLEHAMMER L0344-04763 PURE OAK



### 04

WHY PERGO LAMINATE FLOORS Our laminate floors are easy to clean, simple to install and built to last. And with a complete range of formats and styles to suit your home.

### 06

A SENSATION IN FLOORING With the look and feel of natural beauty, you wouldn't believe it's not wood.

### 10

SUSTAINABLE. NATURALLY. We continually work to minimize our environmental impact through innovation, and by challenging the way we produce floors.

### 12

OUR COLLECTIONS What's your style? From rustic to elegant, there's a Pergo laminate floor to enhance your home.

### 44

ACCESSORIES It is the little things that make big things happen. Complete the look and feel with Pergo accessories of your choice.

Every plank of a Pergo laminate floor is covered with our patented TitanX<sup>™</sup> that protects your floor from scratches and wear throughout its lifetime. So it will take a beating, even if you're playing with toys, moving furnitures or dancing around.

C

AUT FAL STASENO

### WHY PERGO LAMINATE FLOORS?

Pergo laminate floors are built with Scandinavian aesthetics and simplicity for people who love to be active. Scratch resistant and able to withstand wear and tear, they are the Perfect floors to play on with the kids, dance to the beat, or just chill in a yoga pose. Our Pro laminate floors are the perfect choice to life-proof your home. Use these floors on those hightraffic, hard wear areas like kitchens and hallways where there's lots of coming and going, playing, dancing or dropping things. It's that sense of beautiful, functional living you come to expect from Pergo. After all, we invented laminate flooring in the first place.



#### HIGH RESISTANCE TO SCRATCHES AND WEAR

Every plank is covered with our patented TitanX™ protection. Tough floors for the toughest families. For especially high demanding areas, choose a Pro floor. See page 8.



#### WATER RESISTANT\* AND EASY TO CLEAN AquaSafe technology keeps your

floor hygienic and oh-so-simple to clean. And our floors come with a wet warranty up to 15 years\*\*.



**TRUE TO NATURE** All our laminate floors are incredibly true to nature. For an even more natural look & feel, look for our Sensation floors. See page 6-7.



EASY TO INSTALL Just click into place with the glueless PerfectFold™ click system.



**PERFECT FINISH** From faultless installation, to seamless finishing and worry-free maintenance of your beautiful new floor. Choose from the wide range of accessories.



LIFETIME WARRANTY<sup>\*\*</sup> All Pergo laminate floors have a lifetime warranty.



HIGH RESISTANCE TO COLOUR FADING - so your floor keeps its colour

- so your floor keeps its cold year after year. \* Tested according to ISO 4760 (no leakage) and is not following EN13553 standards designed for welded resilient floor coverings.

\*\* For full warranty description go to pergo.com.

## AS CLOSE AS IT GETS TO REAL WOOD, WITH ALL THE BENEFITS OF LAMINATE



# SENSATION FLOORS - NATURAL ON A WHOLE OTHER LEVEL

With Pergo Sensation laminate you wouldn't believe it's not wood. It's that feeling of natural beauty you get from authentic looking shades and grains together with a warm, matt finish. Add in more than natural protection and you have a floor that stands out for years to come.

#### DEEPER, MORE AUTHENTIC STRUCTURES

As close as it gets to wood, with all the benefits of laminate – right down into the bevels – to give your home that real wood look. You could say the imperfect makes it perfect.

#### BEVELLED EDGES AND MATT FINISH

Sensation floors come with bevels on all four sides of the planks. Those deep edges give that air of authentic beauty. Add a sophisticated matt finish and your floor looks as warm and pure as anything nature can produce.

When you want amazing-looking natural floors ask for Pergo Sensation laminates.

### TITANX™ - FOR WHEN THE GOING GETS TOUGH

Every plank of a Pergo laminate floor is covered with our patented TitanX<sup>™</sup> technology. This superior toplayer gives your floor excellent resistance to scratches & wear, and makes your floor hygienic and easy to clean.





- 2. EVERLASTING DECOR
- 3. HIGH-PERFORMING HDF CORE
- 4. BACK STABILISER

#### TOUGH FLOOR OR EVEN TOUGHER FLOOR - GO PRO

Even if all Pergo laminate floors are more durable than most, there might be areas which need that extra strength. In that case Pergo laminate is available as a Pro collection – for those high traffic areas like kitchens, hallways and living rooms where you don't want to care – and where the kids can do what they do. Be wild.



**SUPERIOR DURABILITY** For all-round medium use. Lifetime warranty\*.



**PRO: OUTSTANDING DURABILITY** For areas with heavy use. Lifetime warranty\*.

### AQUASAFE: BECAUSE LIFE'S TOO SHORT TO WORRY ABOUT WATER

All Pergo laminate floors have AquaSafe, our in-house developed technology that creates a sealed, 100% watertight\* surface all the way down into the bevels, preventing water from penetrating the floor. It simply stays on the surface and you can easily wipe it away.

\* Tested according to ISO 4760 (no leakage) and is not following EN13553 standards designed for welded resilient floor coverings

# THE CORE OF ALL OUR LAMINATE FLOORING IS MADE OUT OF 100% RECOVERED WOOD

### DURABLE. NATURALLY.

We produce flooring as sustainable as possible, constantly innovating to minimize the potential impact on our planet. Therefore, we (Unilin Group) have linked ourselves to the Science Based Targets Initiative\*. Our set and verified climate targets for 2030 put us firmly on the path to help limit global warming to 1.5°C, as outlined by the Paris Agreement. As the inventors of laminate flooring, we're proud to be the first producer to receive the Nordic Swan label and EU Ecolabel for a floor.

Our laminate floors are certified by PEFC – the most trusted certificate in sustainable sourcing together. This guarantees our recovered wood is sourced from sustainably managed forests and controlled sources.

MAKING USE OF RECOVERED WOOD Trees are also an important habitat for animals and essential in stimulating biodiversity. We therefore use 100% recovered wood when producing the high-density wood fibreboard in the core of our laminate. This is wood collected from sawmills, forest management processes.

#### CLEAN AIR INDOORS

We spend lots of time indoors, and there are many things that influence air quality, like ventilation, cleaning agents, candles and even your furnishing materials and flooring. We produce flooring in-house so we know exactly which materials are involved and can control emissions of harmful substances. And you can install your flooring without needing any adhesives.

#### MINIMAL VOC EMISSION

We work to minimize VOC (Volatile Organic Compounds) emissions. Formaldehyde is a VOC that's found in flooring. Formaldehyde emission in our laminate flooring is negligible and much lower than EU restrictions, so there's no risk for you or your family.

#### GREEN ENERGY PRODUCTION.

Unilin, the group behind Pergo, has invested in green energy for many years. Today we are operating at 60% renewable energy thanks to windmills, solar panels and even two co-owned biomass plants.

EASY TO INSTALL, EASY TO LIVE WITH We believe in making floors that will last and bring joy, instead of becoming waste after a few years. That's why we offer a life-long warranty\*\*. Thanks to our advanced click technology you can install your floor gluefree without needing tools. That way you can uninstall your floor without any hassle or damage.




\* The Sciences Based Targets initiative (SBTi) is a collaboration between CDP, the United Nations Global Compact, World Resources Institute (WRI) and the Worldwide Fund for Nature (WWF). The SBTi defines and promotes best practice in science-based target setting, and independently assesses and validates companies' climate targets.
\*\* For full warranty go to pergo.com.

### OUR COLLECTIONS

Scandinavian never goes out of style. The same goes for functional design. Our complete range of Pergo laminates delivers just that. Whether you want the high-quality feel of Trondheim's long planks, the natural look of Lillehammer or the classic infinite look of Perstorp, there's a floor to fill your every need.

And all of them are designed to be durable and water resistant. So your kitchen, hallway, bedroom or living room is a pleasure to come home to. Always.





NEW : Long planks give large rooms that classy, contemporary look.



Our most refined floor. Turns rooms of any size into a showroom.





38 ROSKILDE

**38 ROSKILDE** A small, elegant plank with a feel of real elegance to accentuate your room.



**30 VISBY** A natural, authentic finish with true, deeper colours and imperfections.




**44 ACCESSORIES** Use our large range of accessories to mix and match. From skirtings to stair noses, underlays to profiles, Pergo got you covered.



### NEW TRONDHEIM


Trondheim's long planks give your floor that classic premium wood look that just never goes out of style. With its emphasis on a Nordic city of sea and salt, fjords and fine dining, you can replicate that modern, classy feel in your home.

With its 4-way bevel and deeper, more natural textures, Trondheim gives you that authentic, true-to-nature feel that makes it almost impossible to tell the difference from real wood.





TRONDHEIM L0361-06411 ROMANTIC NATURAL OAK





DESIGN MEETS DURABILITY Like all Pergo floors, Trondheim is extremely durable, covered with both TitanX™ protection and AquaSafe technology so it looks its best for years to come.

TRONDHEIM L0361-06402 BROWNED OAK



ROMANTIC LIGHT GREY OAK • PRO L0261-06408

L0361-06408



**BLONDE OAK** • PRO L0261-06398 L0361-06398



LIGHT GREY OAK • PRO L0261-06404 L0361-06404



LIGHT BEIGE OAK • PRO L0261-06405 L0361-06405



• PRO L0261-06409 L0361-06409



ROMANTIC GREIGE OAK • PRO L0261-06410 L0361-06410



FRESH NORDIC OAK • PRO L0261-06399 L0361-06399



SPRING OAK • PRO L0261-06406 L0361-06406



ROMANTIC NATURAL OAK BEIGE OAK • PRO L0261-06411 L0361-06411



• PRO L0261-06400 L0361-06400



WARM NATURAL OAK • PRO L0261-06401 L0361-06401



MAROON OAK • PRO L0261-06407 L0361-06407



BROWNED OAK • PRO L0261-06402 L0361-06402



DARK MATURE OAK • PRO L0261-06403 L0361-06403



COLOUR MATCHING ACCESSORIES SEE PAGE 51



### TRONDHEIM

2050 × 211 × 9,5 MM | 4-WAY BEVEL

Choose from 14 different designs to suit every style & taste, for every room. 9 unique planks give your floor a natural look without looking the same all over, while the 4-way bevel really emphasizes the size and width of the planks.

And with the PerfectFold™ click system, installation is as easy as it can be.



# LILLEHAMMER IS OUR MOST REFINED FLOOR

LILLEHAMMER L0344-04765 PURE GREY OAK



LILLEHAMMER L0344-04765 PURE GREY OAK

### LILLEHAMMER

Nordic. Classic. Stylish. Lillehammer looks so good you can hardly believe it's not wood. Our Lillehammer collection is packed with Sensation. Natural and authentic with more vibrant colours and imperfections, that make that wood finish look perfect. Lillehammer turns rooms of any size into a showroom.

And with our AquaSafe technology they're water resistant too.



LILLEHAMMER L0344-04757 SELECT WHITE OAK

### FLOORS THAT ARE LIFE-PROOF

Every plank of a Pergo laminate floor is covered with our patented TitanX<sup>™</sup> that gives your floor high resistance to wear and scratch throughout its lifetime. This technology not only prolongs the life of the floor but makes it hygienic and easy to clean.

So it will take a beating, even if you drop that vase or dance around in your high-heels.





LILLEHAMMER L0344-04759 LIMFJORD OAK



WHITE PAINTED OAK • PRO L0244-04753 L0344-04753





SELECT WHITE OAK • PRO L0244-04757 L0344-04757



• PRO L0244-04759 L0344-04759



PURE MIST OAK • PRO L0244-04764 L0344-04764



PURE GREY OAK • PRO L0244-04765 L0344-04765



MATURE TAUPE OAK • PRO L0244-04751 L0344-04751



PURE OAK • PRO L0244-04763 L0344-04763



- SELECT BEIGE OAK • PRO L0244-04750
- L0344-04751



SELECT OAK • PRO L0244-04749 L0344-04749



PURE BROWN OAK • PRO L0244-04766 L0344-04766



MODERN WALNUT • PRO L0244-04761 L0344-04761



MATURE BROWN OAK • PRO L0244-04756 L0344-04756



• PRO L0244-04755 L0344-04755



COLOUR MATCHING ACCESSORIES SEE PAGE 51







### LILLEHAMMER

1380 × 212 × 9 MM | 4-WAY BEVEL

Lillehammer comes in a standard length that is easy to carry home. There are 14 different designs to match your taste and 9 unique planks to give your floor that natural wood look. The 4-way bevel really makes the plank stand out.






### TOREKOV

Want that premium look you get from extra long, extra wide planks? Taking its inspiration from the village based on a rocky peninsula in southern Sweden, Torekov helps you create that vibrant, relaxed and natural feeling, especially for large rooms like living rooms.

With its 4-way bevel and deeper, more natural textures Torekov adds Sensation to your room. It feels authentic. Natural. Just like real wood.



TOREKOV L0362-03865 CHALKED NORDIC OAK



TOREKOV L0362-03865 CHALKED NORDIC OAK



LIGHT FJORD OAK • PRO L0262-03862 • L0362-03862



SIBERIAN OAK • PRO L0262-03568 • L0362-03568



ROCKY MOUNTAIN OAK • PRO L0262-03570 • L0362-03570



FJORD OAK • PRO L0262-03863 • L0362-03863



CHALKED NORDIC OAK
PRO L0262-03865
L0362-03865



SEASIDE OAK
 PRO L0262-03571
 L0362-03571



BEACH TOWN OAK
PRO L0262-03870
L0362-03870



CHATEAU OAK • PRO L0262-03589 • L0362-03589



LODGE OAK • PRO L0262-03864 • L0362-03864



COUNTRY OAK • PRO L0262-03590 • L0362-03590



COLOUR MATCHING ACCESSORIES SEE PAGE 51



### TOREKOV

2050 × 240 × 9,5 MM | 4-WAY BEVEL

Torekov Sensation flooring adds great looks to make a room classy. Choose from 10 different designs to suit every style & taste. 8 unique planks give your floor a natural look without looking the same all over, while the 4-way bevel really emphasizes the size and width of the planks. Installation is easy with the PerfectFold™ click system.



## GET A STYLISH LOOK WITH COLOUR MATCHED SKIRTINGS

ADD SOME SKIRTING STYLE Mix and match from our wide range of skirtings and other accessories specially designed to complement your floor.



VISBY L0331-03374 COASTAL OAK



### VISBY

With their matt finish, modern looks and Sensation technology, Visby floors give you that natural, authentic finish with true, deeper colours and imperfections that make it hard to tell from the real thing.

And with AquaSafe technology they surface is watertight, all the way down into the bevels.

VISBY L0331-03374 COASTAL OAK



VISBY L0331-03373 BRUSHED WHITE PINE





• PRO L0231-03866

L0331-03866



BRUSHED WHITE PINE • PRO L0231-03373 • L0331-03373



MODERN DANISH OAK

PRO L0231-03372
L0331-03372



NEW ENGLAND OAK • PRO L0231-03369 • L0331-03369



PRO L0231-03374
 L0331-03374



CITY OAK • PRO L0231-03868 • L0331-03868



SCRAPED VINTAGE OAK • PRO L0231-03376 • L0331-03376



MANOR OAK • PRO L0231-03370 • L0331-03370



VILLAGE OAK • PRO L0231-03375 • L0331-03375



FARMHOUSE OAK • PRO L0231-03371 • L0331-03371



STUDIO OAK • PRO L0231-03867 • L0331-03867



LIMED GREY OAK • PRO L0231-03367 • L0331-03367



URBAN GREY OAK BLACK F PRO L0231-03368 PRO L



BLACK PEPPER OAK PRO L0231-03869 L0331-03869



COLOUR MATCHING ACCESSORIES SEE PAGE 51







### VISBY


L0331-03368

1380 × 190 × 8 MM | 4-WAY BEVEL

Visby floors with Sensation technology give you that natural, authentic wood look. Choose from 14 different designs to suit every style & taste, for every room. 10 unique planks give your floor a genuine wood feel without looking the same all over. The 4-way bevel really emphasizes the size and width of the planks.



AQUASAFE: BECAUSE LIFE'S TOO SHORT TO WORRY ABOUT WATER. AquaSafe creates a sealed, 100% watertight surface all the way down into the bevels, preventing water from penetrating the floor. It simply stays on the surface and you can easily wipe it away.



### PERSTORP

A new take on the original laminate floor from over 40 years ago. Perstorp is a modern Scandinavian classic that appeals to any room in any home. And with no bevel edging, these floors make your rooms look endless – no matter how big or small they are.

The name itself, Perstorp, is a tribute to the Swedish village where laminate flooring once was born. And the designs are highly influenced by the Scandinavian heritage.



PERSTORP IS A MODERN SCANDINAVIAN CLASSIC It appeals to any room in the home and is a new take on the original laminate floor invented by Pergo over 40 years ago.

PERSTORP L0352-05802 GREIGE FJORD OAK



FROSTY GREY OAK L0352-05798



BEIGE SAND OAK L0352-04093



MORNING OAK L0352-03364



GREIGE FJORD OAK L0352-05802



NORDIC NATURAL OAK L0352-05787



NATURAL HONEY OAK L0352-04085



NORDIC ASH, 2-STRIP • PRO L0252-01800 L0352-01800



LINNEN OAK, 2-STRIP • PRO L0252-01797

L0352-01797



PURE OAK, 2-STRIP • PRO L0252-01799 L0352-01799



CLASSIC OAK, 3-STRIP • PRO L0252-01819 L0352-01819



ELEGANT OAK, 3-STRIP • PRO L0252-01789 L0352-01789



UMBER OAK L0352-05793



NORDIC GREY OAK, 2-STRIP • PRO L0252-03363 L0352-03363



3-STRIP

L0352-01786

• PRO L0252-01786



MOUNTAIN GREY OAK L0352-01802



DARK BROWN OAK, 3-STRIP • PRO L0252-01820 L0352-01820



COLOUR MATCHING ACCESSORIES SEE PAGE 51








### PERSTORP

1200 × 190 × 8 MM | NO BEVEL

Perstorp floors have no bevel. They give your floor that endless look. Tough and hard-wearing, they are water resistant thanks to AquaSafe technology. Choose from 16 different Scandinavian influenced designs to suit every style & taste, for every room. 10 unique planks give your floor a natural look without looking the same all over.







### ROSKILDE

Fancy a flush finish? Don't want a bevel edge? Then choose Roskilde, a small, elegant plank with a feel of real elegance that makes smaller rooms, like bedrooms, look spacious and lively.

Easy to install, and with 12 different designs to suit your style, Roskilde is the simple way to enhance your flooring.

ROSKILDE L0335-04430 SEASHELL OAK



WATER, WATER EVERYWHERE? NO PROBLEM! Your Roskilde floor is treated with AquaSafe, so it's truly water resistant. So you can live life to the fullest, without worrying about your floor.



ROSKILDE L0335-03581 NEW YORK OAK



SEASHELL OAK • PRO L0235-04430 L0335-04430



L0335-03573



RUSTIC GREY OAK • PRO L0235-03580 L0335-03580



COOL GREY OAK • PRO L0235-04432 L0335-04432



BOATHOUSE GREY OAK • PRO L0235-03906 L0335-03906



• PRO L0235-04433 L0335-04433



ELEGANT ASH • PRO L0235-04434 L0335-04434



LIGHT VALLEY OAK • PRO L0235-04431 L0335-04431



CANYON BEIGE OAK • PRO L0235-01491 L0335-01491



COUNTRYSIDE OAK • PRO L0235-00312 L0335-00312



BROWN VALLEY OAK • PRO L0235-03582 L0335-03582



NEW YORK OAK • PRO L0235-03581 L0335-03581



COLOUR MATCHING ACCESSORIES SEE PAGE 51

# ROSKILDE

1380 × 156 × 8 MM | NO BEVEL

Roskilde floors are water resistant thanks to AquaSafe technology. Small, elegant planks with no bevel edge add to a feeling of endless elegance. Choose from 12 different designs to suit every style & taste, for every room. 12 unique planks give your floor a natural look without looking the same all over. Installation is easy with the PerfectFold<sup>™</sup> click system.







# IT ALL STARTS WITH THE FLOOR

IDEAS AND INSPIRATION FROM AN INTERIOR DESIGNER

We sat with Pella Hedeby, Swedish interior designer and stylist, to get tips on what to think about when you decorate your home. Pella has lots of experience in decorating private homes and commercial premises and is passionate about what materials you should choose and everything else about interior design, from flooring to colour combinations.

What are the main things you should think about, when decorating your home?

The bases are everything. If you have well-thought-out material choices that follow a common theme through your home, then you have a great base for the way you furnish. "Less is more" may be a bit of a tired expression, but it's so true. Put lots of thought into what you add. Often it doesn't take much to create that homely feeling. Less "things" make it easier to keep your house tidy and enjoy what you have.

# What are the future trends of colours and colour combinations?

I have a restrained approach to trends. Whether it's colours, materials or things. Sure, I can be inspired by something new, but I always ask myself, "Is it something I could live with over time? Did I like this 10 years ago and will I like it after 10-20 years?"

Having said that we see more colour and playfulness in many places today. Together with a minimalist, strippeddown, toned-down expression. It's important to remember that we are all different. Some people constantly need new impressions and a lot of pulse to get energy. I belong to the group that takes in the smallest shade, filled with a streak of light, a scent and feeling in a texture. So I need to scale back and minimize things to experience balance and harmony.

In my world, materials and textures set the tone and feeling in a room. Then you can work with the smaller details.

Tone-in-tone or mixing your favourites. Like when you put together a bouquet of flowers, layering


shapes and colours.

What things about flooring should you think about if you want to give a room extra space?

Lighter shades give you a more airy feeling. It's the same when you add colour to other surfaces. It reflects light and gives you that feeling of space.

Any rules about combining colour on floors and walls? When decorating a new home, or renovating from scratch, my tip is to always start with the floor. You lay a floor so it lasts a long time, slightly more long-lasting than the colour

"CHOOSE A FLOOR THAT LASTS OVER TIME"



of the walls. The floor forms a large part of the interior and the feeling in the room. The sense of style is set with the floor and the choice of skirtings should be in harmony with the architecture. A great way to put it all together is to create a mood board with samples of materials, colours and inspirational images.

Should flooring in different rooms have to match each other, or should I see each room as unique?

I think it's nice to think holistically and let one material be the base everywhere. But different rooms naturally have different functional requirements. So I would say that it's increasingly common to mix different types of floors based on function and focusing on sustainability.

# What's the biggest mistake people make when choosing a new floor?

Many people start with colours and other INTERIOF materials and interior details, leaving the floor as a compromise. I suggest you turn that upside down. The main thing is to choose a floor that lasts over time. It's costly and time consuming to replace a floor, so choose what is the base of your home carefully.

### Any thoughts regarding mixing different types of wood on floors and furniture?


Instead of mixing different types of wood flooring, I'd mix and match different types of wood on floors with other furnishings. For example, it's nice to mix furniture and

interior details with a vintage patina that contrast with the choice of materials. I think natural

In the choice of materials. I mink halural material choices are always welcome elements that add a genuine feeling to any home. If there is a "rule", it's better that it's a complete, natural contrast than something that melts together – but doesn't really. Here you can balance the feeling that if a floor takes loads of space, you can add something to balance it. Like adding a rug and then furnishing with wooden furniture. Or working with wood in smaller details, a hook strip, a wooden bowl or the frames around, art on the wall...



PELLA HEDEBY



### YOUR FLOOR - FINISHED IN STYLE

Choose from our wide range of accessories to give your interior that perfectly finished look and feel. From seamless transitions to stairs or walls, silent underlays to improve your comfort or a skirting that finishes off the room in style. Details make perfection.

#### UNDERLAYS

Make a great floor greater. Underlays increase walking comfort, improve your room's acoustics, avoid creaking noises, support the click system and protect floors from rising moisture and rising damp. They can be combined with underfloor heating too.

#### SKIRTINGS

Finish the look with colour matching skirtings, or complete your interior style with one of the many paintable white shapes.

#### PROFILES

Hide those saw cuts and give your floor room to expand with profiles. Create a smooth transition with the colour matched Incizo® profile.

#### ALL YOU NEED TO INSTALL, FINISH AND MAINTAIN YOUR FLOOR

A laminate floor is more than the planks you walk on. It's a complete home decor solution. That's why Pergo also offers a full line of accessories. Everything you need for trouble-free installation, finishing and maintenance.





#### 1. UNDERLAYS

Enjoy walking on quiet floors without creaks? Choosing the right underlay can improve your living comfort significantly.



#### 2. SKIRTINGS

Give your interior that stylish impression with skirtings that have the same look as the floor. You can also go for the white and paintable skirtings to match the colour of the wall.



#### 3. EXPANSION PROFILES

Floors in connecting rooms melt together thanks to a colour matched expansion profile. Read about our Incizo® 5-in-1 solution on page 54.



#### 4. ADAPTER & END PROFILES

An elegant way to make a transition when laminate floors meet other surfaces. Use an end profile between laminate and windows and an adapter profile between laminate and lower floor surfaces. Available in our Incizo® 5-in-1 solution.



#### 5. STAIR NOSES

Pergo's flooring is an excellent choice for staircases. Stair noses provide an elegant finish to each step. Various stair finishes are possible. Available in our Incizo® 5-in-1 solution.

## UNDERLAYS

CHOOSE THE UNDERLAY THAT'S RIGHT FOR YOU.

1. Decide where you want to install the underlay. Our underlays give you excellent sound insulation.

Walking sound reduction shows you how much sound is reduced in the room.

0

0

Impact sound reduction indicates how much sound is reduced to the rooms below.

2. Check your subfloor: is it wood or concrete?

3. Take a knife to cut the rolls and use our Pergo tape (NETAPE50) to connect them. That's all you need.




FOAM UNDERLAY WOOD SUBFLOORS 100% recyclable budget-friendly underlay for rooms where there is less traffic. Compatible with underfloor heating. Foam Underlay can be used in buildings certified with the Nordic Swan

mark. Thickness 2 mm. 15 m²/roll

PGUDLFOAM15B

Walking sound reduction	$\bullet \bullet \bullet \circ$
Impact sound reduction	••••



SMART UNDERLAY WOOD SUBFLOORS All-round underlay for rooms with frequent traffic. Compatible with underfloor heating. Smart can be used in buildings certified with the Nordic Swan mark. Thickness 3 mm. 15 m<sup>2</sup>/pack. PGUDLSMART15

Walking sound reduction	$\bullet \bullet \bullet \bullet \circ \circ$
Impact sound reduction	$\bullet \bullet \bullet \circ \circ$



FOAM+ UNDERLAY CONCRETE SUBFLOORS 100% recyclable budget-friendly underlay for rooms where there is less traffic. Has an integrated vapour barrier with an overlap and tape strip included. Compatible with underfloor heating. Thickness 2 mm. 15 m<sup>2</sup>/roll.

PGUDLFOAMPLUS15

Walking sound reduction	
Impact sound reduction	



SMART+ UNDERLAY CONCRETE SUBFLOORS

All-round underlay for rooms with frequent traffic. This underlay has an integrated vapour barrier with an overlap and tape strip included. Compatible with underfloor heating. Smart+ Underlay can be used in buildings certified with the Nordic Swan mark. Thickness 3 mm. 15 m<sup>2</sup>/pack. PGUDLSMARTPLUS15

••••

Walking sound reduction Impact sound reduction



SILENT WALK UNDERLAY WOOD AND CONCRETE SUBFLOORS. A strong, durable underlay that's perfect for rooms with heavy traffic such as your living room, hallway or kitchen. It offers optimal sound reduction and the highest efficiency for underfloor heating and cooling systems. It comes with an integrated vapour barrier to protect your floor against rising damp. Silent Walk Underlay can be used in buildings certified with the Nordic Swan mark. Thickness 2 mm. 7 m<sup>2</sup>/roll. PGUDLSW7


Walking sound reductionImpact sound reduction

•••00

....




PE FILM (POLYETHYLENE) 12,5 × 2,7 m = 33,75 m²/roll. Protects flooring from moisture vapour rising from a mineral or concrete subfloor. Useful lifetime 50 years. Thickness: 0,2 mm. Material: Polyethylene, alkaline resistant. PGUDLSCREEN34



# QUICKHEAT. THE SMART WAY TO UNDERFLOOR HEATING.

QuickHeat is the smart, economic, comfortable way to heat your floors. No more slippers, just walking, relaxing and playing on a warm, welcoming floor. Pergo QuickHeat includes a heating foil that produces the heat, insulation plates to help radiate the heat upwards and two dampproof separation layers that block damp that could rise from the subfloor and protect from surface leakage.

Not sure how to plan your QuickHeat underfloor heating, or how much you'll need? You'll find step-by-step instructions on the Pergo website.



#### BUILT-IN SAFETY

QuickHeat has a built-in electrical safety feature that automatically disconnects power if there is a failure – so you never have to worry. Easy to install, the system is certified for do-it-yourself, no need for an electrician. It fulfills international standards for removable floors.


WIRELESS THERMOSTAT IN EVERY ROOM

Fine-tune the temperature of each room using the thermostat, or warm up the house remotely using an app on your smartphone.



QUICKHEAT FOIL 60 W / m<sup>2</sup>. 230 V. Max installation 50 m<sup>2</sup>.

NEUDLQH60X300, 0,6 × 3 m NEUDLQH60X500, 0,6 × 5 m NEUDLQH60X700, 0,6 × 7 m NEUDLQH100X300, 1 × 3 m NEUDLQH100X500, 1 × 5 m NEUDLQH100X700, 1 × 7 m NEUDLQH120X300, 1,2 × 3 m NEUDLQH120X500, 1,2 × 5 m NEUDLQH120X700, 1,2 × 7 m



QUICKHEAT INSULATION PLATES Insulation plates. 120 × 50 × 0,7 cm. 10 plates/pack. 0,6m²/plate, 6m²/pack. Thickness: 7 mm. Use of vapour barrier is recommended. Place PE film PGUDLSCREEN34 under QuickHeat insulation plates as well as on top of QuickHeat foils.

NEUDLQHPLATE




CONTROLLER KIT, WIRELESS 12 × 10 × 3,5 cm. Multi room control via app on smartphone. Plug in with power plug. Three programs: constant, day / night and weekly program 5 + 2. NEQHKITWIFI

#### EXTENSION CABLES

Foils are plugged together via a connector system. You can plug a cable in the last foil directly to the thermostat.

NEQHEXTCAB100, 1m NEQHEXTCAB300, 3m



## SKIRTINGS FOR A PERFECT FINISH

When it comes to laminate flooring, beauty really is in the details. What would the new living room floor be without the skirtings to match?

SKIRTINGS THAT MATCH YOUR STYLE Use the same colour as the floor to contrast with the wall.

Choose our colour matched skirtings, perfectly matched with the Pergo floor of your choice.



MIX AND MATCH Skirtings in the same colour as the wall give your room that seamless look.

Choose one of our paintable skirting options.




ANY COLOUR YOU LIKE AS LONG AS IT'S WHITE The classic colour for a skirting that never goes out of style.

Choose the white skirting that matches your style or cover your existing ones with our cover skirting.





For full article number, go to pergo.com



COLOUR MATCHED STANDARD SKIRTING 2400 × 12 × 58 mm

The perfect colour match for your floor with market-leading wear resistance. Pre-applied cuts allow you to resize the skirting to a 4 cm skirting. Use the included plugs to easily connect skirtings, even in corners.

Core: MDF. Adaptable to 40 mm height

PGSK(-) For full article number, see colour matrix on pergo.com



PAINTABLE STANDARD SKIRTING 2400 × 12 × 58 mm Make a statement to your skirting. Paint it in any colour you like. Not suitable for wet areas. Paintable, or can be left white. Core: MDF.

PGSKPAINTA



PAINTABLE SCOTIA 2400 × 17 × 17 mm Paintable, or can be left white. Not suitable for wet areas. Core: MDF.

PGSCOTPAINTA



PAINTABLE PARQUET SKIRTING 2400 × 14 × 77 mm Make a statement to your skirting. Paint it in any colour you like. Not suitable for wet areas. Paintable, or can be left white. Core: MDF.

PGPSKPAINTA



PAINTABLE COVER SKIRTING 2400 × 129 × 16 mm For easy and fast renovation. Covers existing skirting. Not suitable for wet areas. Make a statement to your skirting. Paint it in any colour you like. Core: MDF.

PGISKRCOVER



PAINTABLE WATERPROOF MEDIUM SKIRTING 2400 × 13 × 58 mm

100% recyclable waterproof skirting for those spaces you might get a splash. Use Foamstrip and Aqua Sealant to get a watertight finish. Colour: paintable or can be left white. Core: polystyrene.

PGHSK58PAINT

# WATER RESISTANCE MADE EASY

Installing a water resistant floor is really easy. Follow the steps below and get your laminate floors ready for splashes, damp and the kids' indoor water games.

THREE STEPS TO GIVE YOUR FLOOR A WATERTIGHT FINISH

1. FOAMSTRIP 20 × 1 m × Ø 10 mm An elastic filler for gaps around the floor perimeter. NEFOAMSTRIP20

2. AQUA SEALANT 310 ml Transparent silicone to combine with the Foamstrip for a watertight finish of your floor. One tube seals 15 m. PGKITTRANSP

3. HYDROSTRIP15 mTransparent strip for a watertight finish of your skirting.NEHSTRIPSK15





# **5 PERFECT FINISHES IN 1 SINGLE PRODUCT**

Made from wear and scratch resistant laminate, Incizo®-patented profiles make the perfect match for your floor. An all-in-one solution that provides a seamless result.

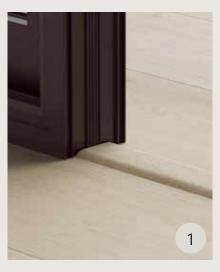
Simply cut the profile to the shape you need with the included knife. Suitable for flooring heights 7 – 10 mm.




THE INCIZO® PROFILE

PGINCP(-) For full article number, see colour matrix on pergo.com


2150 × 48 × 13 mm



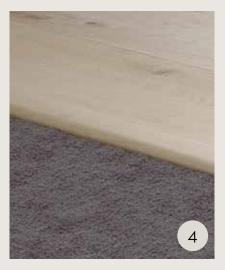
EXPANSION PROFILE From laminate to laminate.



END PROFILE Finishing up to threshold, sliding doors, etc.



ADAPTER PROFILE From laminate to ceramic, vinyl or linoleum.



TRANSITION PROFILE From laminate to carpet.



STAIR NOSE Use at the top of the stairs or as you step down into a room.



STAIR NOSE, FLUSH For a flush finish on stair treads.

For full article number, go to pergo.com



For more information about Incizo® profile please visit our webpage.





THE INCIZO<sup>®</sup> SUBPROFILE 2150 mm Is required for stair application and has to be ordered separately.


NEINCPBASE(-) For full article number, see matrix on pergo.com



# METAL PROFILES

Slim and elegant profiles in wear and scratch resistant aluminium to finish off expansion gaps or staircases.





MULTIFUNCTIONAL PROFILE SILVER 1860 × 47 × 16 mm Expansion profile and adapter in one. Suitable for height differences of 0-12,3 mm. Height: 10 mm (uninstalled). Aluminium. PGPRSILV END PROFILE SILVER 2700 × 25 × 9,5 mm PGENPSILVME270

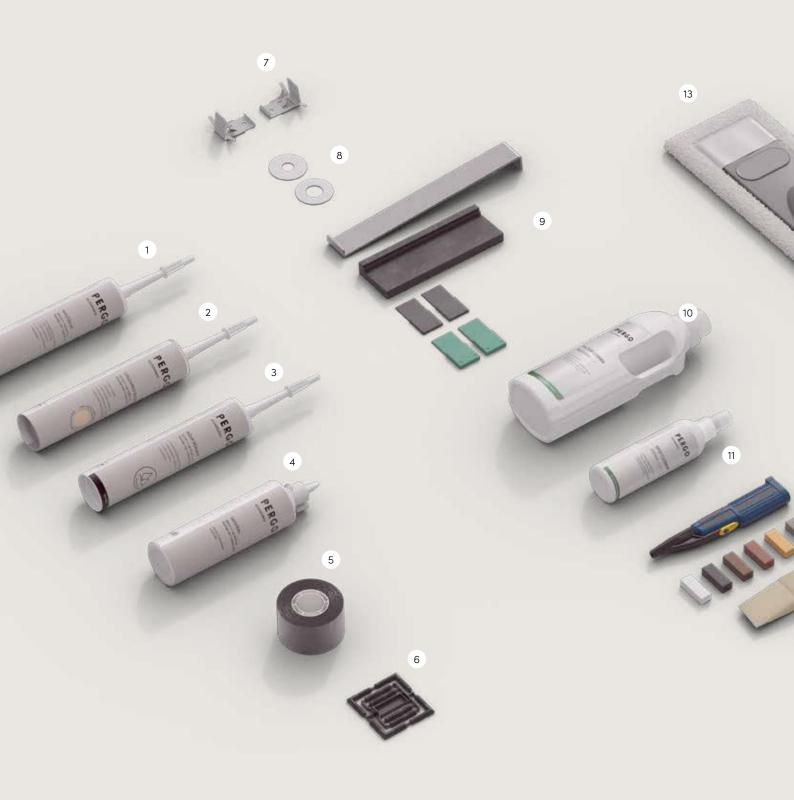


STAIR PROFILE SILVER 2500 × 30 × 25 mm Fits flooring thickness 7 – 15 mm. Aluminium. PGSTPSILVME250

# THE DETAILS MAKE ALL THE DIFFERENCE

# A TOTAL FLOOR SOLUTION

Pergo laminate flooring is well known for being easy to install. Naturally, we have all the accessories you need to do the job with ease and to keep your floor in perfect condition.





MULTIGLUE 290 ml This multifunctional glue is your trusted companion while installing all Pergo accessories, whether it's skirtings or profiles - this glue is the perfect match, one tube for 15 running metres of skirtings.

PGGLUE290

### 2

COLOURED SEALANT 310 ml Acrylic-based paste for a beautiful finish between skirtings and walls. Available in 14 different colours. One tube for 15 running metres.

PGKIT(-)B For full article number, see matrix on pergo.com

### 3

AQUA SEALANT 310 ml Transparant silicone to use on top of the Foamstrip for a watertight finish of your floor. This is necessary to take advantage of our water resistance warranty. One tube for 15 running metres.

PGKITTRANSP

### 4

SAFESEAL 500 ml Sealant for extra moisture protection of Pergo laminate floors that are not water resistant. PGSEAL500

### 5

ADHESIVE TAPE 50 m × 5 cm Self-adhesive aluminium tape that easily attaches your underlay for a moisture resistant installation. NETAPE50

. . . .

### 6

PLUGS FOR SKIRTINGS The easy way to connect skirtings, even in corners. 24 connecting plugs for inside or outside corners, 24 connecting plugs for straight stretches.

NEPLUG

### 7

CLIPS FOR SKIRTINGS 50 pc Easy-to-use snap-in system that needs no nails or screws. One installation kit covers 20 meters of skirting.

7-8 mm floors PGCLIPSKME7080



PIPE COVERS 2 pc / pack These stainless steel covers finish your pipes and heating elements neatly.

Inner diameter: 18 mm. Outer diameter: 54 mm.

PGPCINOX18

Inner diameter: 22 mm. Outer diameter: 54 mm. PGPCINOX22

### 9

INSTALLATION SET Installation set that contains a tapping block, a metal crowbar and spacers in two sizes (2 × 18 = 36 pcs) to quickly install your floor without damaging it. PGTOOL

SPACERS 48 pc PGSPACER

#### 10

FLOOR CLEANER

This product thoroughly cleanses your floor, protects the surface and helps preserve its original appearance. It's biodegradable which makes it a truly sustainable choice. Floor cleaner has been specifically developed for Pergo floors.

PGCLEANECO1000

### 11

SPOT CLEANER 250 ml This product removes even the most persistent stains, such as those from permanent markers, paint, red wine, kitchen spills and more. Spot cleaner has been specifically developed for Pergo floors.

PGSPOTCLEAN

12

REPAIR KIT

A quick and easy way to repair damaged planks in colours that match your Pergo floor. Contains 1 melting knife, 1 comb and 7 wax blocks. For more information on how to mix colours visit pergo.com.

PGREPAIR

13

CLEANING KIT High-quality mop set with extra-long ergonomic handle and a mop cloth holder with practical Velcro fastener. You can wash the microfibre mop up to 60°C.

PGCLEANINGKIT

### 12

### FIND THE RIGHT FLOOR FOR YOUR PROJECT

Choosing the right floor is often the hardest part of refreshing your interior. Here are some tips to get you started, and help guide you towards the perfect floor.

#### PREPARE FOR WEAR

Our durable, hard-wearing floors stay beautiful for longer. They are the ideal choice for a busy hallway or kitchen.

### LET'S TALK ABOUT WATER

A water resistant floor is nice to have in a living room. But in the kitchen it's a must. Our water resistant floors also have high resistance to stains.

#### SIZE MATTERS

Large planks boost the feeling of space in a large room, so if your home allows for it, go big.

### THE FINISHING TOUCH

Accessories have a big impact on the look of your room. Choosing a matching skirting makes your room feel complete and lends a solid impression.

#### USE FLOORLAB

Want to see what a new floor can do for your home? Use the FloorLab app. Take a photo of your home and get a sneak peek of which one of our floors is the perfect match for your room. Getting the perfect fit just got simple.

#### VISIT A PERGO SUPPLIER

To see and feel the floors in real life, please go to our website to find your nearest local Pergo supplier.








WATCH STEP-BY-STEP VIDEOS ON PERGO.COM TO GUIDE YOU THROUGH THE WHOLE INSTALLATION PROCESS

# THE PERFECT RESULT IS JUST A CLICK AWAY







Product images may differ from actual product. The availability of products, or the products themselves, may change at any time without notice. With reservation for errors. Contents © 2023 by Unilin bv – division flooring. All Rights Reserved. The contents of this brochure may not be reproduced in whole or in part without prior written permission from the publisher. For consumer questions and retailers visit pergo.com.

Pergo is a quality product produced by UNILIN BV, division flooring, Ooigemstraat 3, 8710 Wielsbeke, Belgium

